Written by ČSOB Prague and K&H Budapest



Monday, 06 October 2014

Table of contents

Weekly Highlights:	1
Chart of the Week	1
Market's editorial	2
In Focus:	2
Weekly preview	2
Calendar	2
Fixed-income in Charts	2
Medium-term Views & Iss	ues 2
CBs' Projections vs.	Our
Forecasts	2
Summary of Our Forecasts	2
Contacts	2

Weekly Highlights:

- The NBP meeting as a regional eye-catcher. The MPC is going to restart its easing cycle by a 25bps rate cut
- In focus: Revisions push the Czech annual GDP higher by CZK 200 billion
- The Czech inflation should move closer to 1% in September

Chart of the Week: NBP rate-cut bets



Market's editorial

Central European Daily

Czech and Hungarian macro data might be interesting, but...

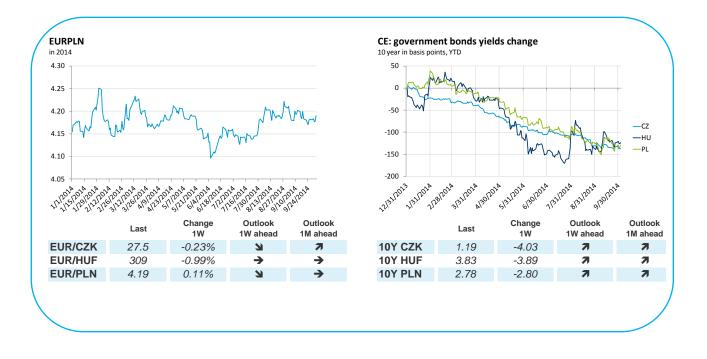
For the first time in a long while, this may be an interesting week from a purely regional perspective, for not only will there be major macroeconomic data on inflation and industrial output from the Czech Republic and Hungary, but also a key meeting of the National Bank of Poland (NBP). While Czech and Hungarian inflation important figures for September are going to be released this week, the NBP will not wait for such data any longer and will proceed to take action for the first time in quite some time.

NBP's meeeng and a rate cut should be the highlight

We believe that on Wednesday, the NBP, after more than a year, is likely to resume its monetary easing cycle and cut rates by 25 basis points. Although the Polish economy grew by more than 3% in the first half of the year, inflation dropped into negative territory in the summer, and a

combination of external adverse factors, with the Ukrainian crisis being the primary one, will lead to a growth rate deceleration in the second half of the year. This factor will curb a faster return of inflation to its target. Even though we cannot completely rule out a greater rate cut, by 50 bps, we believe that the economic situation is not serious enough for the NBP to proceed to such a move. This is why we expect a rate cut by 25 bps in October, accompanied by the same move in November. Moreover, risks are diverged towards an even greater monetary easing.

With most of the market endorsing our view on how much the rates will be cut (just 25 bps), this outcome of the NBP meeting should not come as a great surprise; nevertheless, those in the market who expect a greater rate cut may use such cautious progress by the NBP as a pretext for an appreciation of the zloty. Nonetheless, much will depend on the outcome of the press conference by NBP President Belka.



In Focus:

The Czech Republic's GDP is CZK 200 bn higher after a new calculation. The new set of methods does not change the trends of the Czech economy, but its size.

Europe is switching to a new set of methods for calculating its GDP, with this change also having an impact on the Czech Republic. Thus the Statistical Office released new GDP data last week, which more or less confirmed the previous trend of the economy; however, it did lead to certain changes that caught the eye. Above all, the overall GDP figure increased by approximately CZK 200 bn in the last three years due to updated data and changes in reporting. Thus the GDP in current prices exceeded CZK 4 trillion for three consecutive years, and this will clearly have impacts on carefully monitored indicators such as public budget figures, debt or current account deficit. Owing to a higher denominator (GDP), these relative indicators have improved by a few tenths of percent, albeit this is certainly not a dramatic alteration that would change the view of the reality.

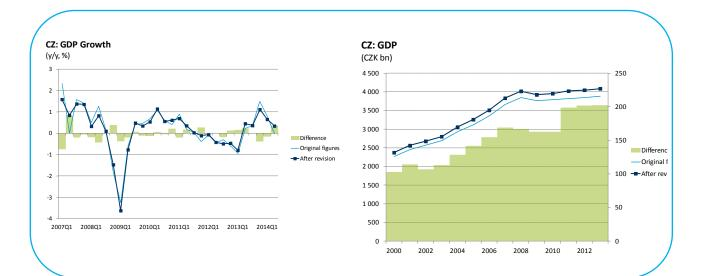
The new calculation method also influenced this year's reported economic growth. While, in early 2014, the economy was supposed to grow by almost 3%, the latest data indicates 2.6%, and 2.5% in the second quarter. The view of the quarter-on-quarter development of the economy has also changed. While originally the economy was supposed to stagnate in the second quarter, now the data suggests growth by 0.3%, owing to consumption and investment, with foreign trade lagging behind the former two this time. Particularly the rise in investment is pleasant, being focused on purchases of not only means transport but also machinery, the construction of commercial real

property, and now even housing construction. As concerns GDP creation, the economy is still driven by the manufacturing industry, with other contributors currently being construction, IT services, and to a slight extent even the real estate market this time. This is no great surprise, except for construction, albeit in this case it was just a question of time as to when the increasing orders would at last become evident in the performance of the overall sector.

The change in methods should not trigger a change in the monetary policy.

We do not expect the current change to the GDP calculation method to have an impact on, for example, central bank decision-making, despite the fact that currently reported growth clearly lags behind the Czech National Bank's latest forecast. The reason is that the trends of the economy have not changed; only the calculation methods have been revised or changed, with this having, inter alia, slightly improved the picture of the previous two years, thus having raised the comparative baseline. Therefore we should take all of the existing forecasts at a discount. However, we believe that the new forecast, on which the CNB will decide in November, may not necessarily lead to any substantial change in its policy.

Regarding our view of economic developments, we are not now going to change the economic growth forecasts for this year and the next (2.5%) because of the revision. Only the GDP structure and the absolute GDP amount are likely to change slightly.





Weekly preview

TUE 9:00	CZ Industry (y/y change in %)								
	Aug-14	Jul-17	Aug-13						
Monhtly	4.7	8.6	1.9						
cummulative (YTD)	6.3	6.6	-2.8						

TUE 9:00	HU Industry (y/y change in %)							
	Aug-14	Jul-17	Aug-13					
Monhtly	12.0	12.3	0.5					

WED around 12:00 NBP base rate

	This	Last
	meeting	change
rate level (in %)	2.25	7/2013
change in bps	-25	-25

THU 9:00	CZ Inflation (change in %)								
	Sep-14	Aug-14	Sep-13						
CPI m/m	-0.1	-0.1	-0.4						
CPI y/y	0.9	0.6	1.0						
Monetary relevant inflation v/v	0.8	0.5	0.2						

CZ: Will holidays influence industrial output?

Soft data as well as orders still suggest that industrial output should continue to be very strong for a few more months, owing, in particular, to the automotive industry, which should maintain a double-digit rate, due to innovations and positive developments in the overall European trend. However, factory-wide workforce leaves at large businesses, which take place in the summer of every year, pose a risk to the August forecast. Even a shift between July and August can make the figure for the manufacturing industry fairly misleading. Hence we will also subsequently evaluate data on production as well as new orders from this perspective. In any event, industry continued to be the primary driver of the Czech economy in the third quarter.

HU: Growth in industrial produstion still strong

Industrial production was strong in the previous months, increasing aove 10% YoY. Although the confidence indicies were decreasing previous months, and also the European economies slowed down, the new orders and the new capacities in the industrial sector (for example car manufacturing) suggest that industry might increase by about 12% YoY in August. But it may gradually slow in the following months.

PL: Central bank resumes its rate cut cycle

The National Bank of Poland is likely to resume its monetary easing cycle and cut rates by 25 bps on Wednesday, after more than a year. Although the economy grew by more than 3% in the first half of the year, inflation dropped into negative territory in the summer, and a combination of external adverse factors, with the Ukrainian crisis being the primary one, will lead to a growth rate deceleration in the second half of the year. This factor will curb a faster return of inflation to its target. Even though we cannot completely rule out a greater rate cut, by 50 bps, we believe that the economic situation is not serious enough for the NBP to proceed to such a move. This is why we expect a rate cut by 25 bps in October, accompanied by the same move in November. Moreover, risks are diverged towards an even greater monetary easing.

CZ: Inflation slightly on the rise

We believe that the late summer saw a moderate inflation rise. Specifically, September's price developments were primarily influenced by seasonally cheaper package tours, on the one hand, and by higher prices of seasonal goods on the other. Food prices, in particular, pose uncertainty, as they usually – but not always – rise in this period. A downside inflationary factor that is 'waiting to materialise' continues to be the excise duty on tobacco products, which has not fully influenced market prices thus far. Inflation will tend to rise at a moderate rate for the rest of the year, but the CNB's target value is still far from being reached.



HU: Inflation back at zero

FRI 9:00	HU Inflation	HU Inflation (change in %)								
	Sep-14	Aug-14	Sep-13							
CPI y/y	0.0	0.2	1.4							

Inflation is expected to return below 0% in September because of base effect. The consensus is 0.3% YoY drop of CPI and stagnation on month on month basis. While the base pushes inflation down in September, it will have countrary effect in the following months, so CPI is expected to accelerate to 1% YoY at the end of the year.

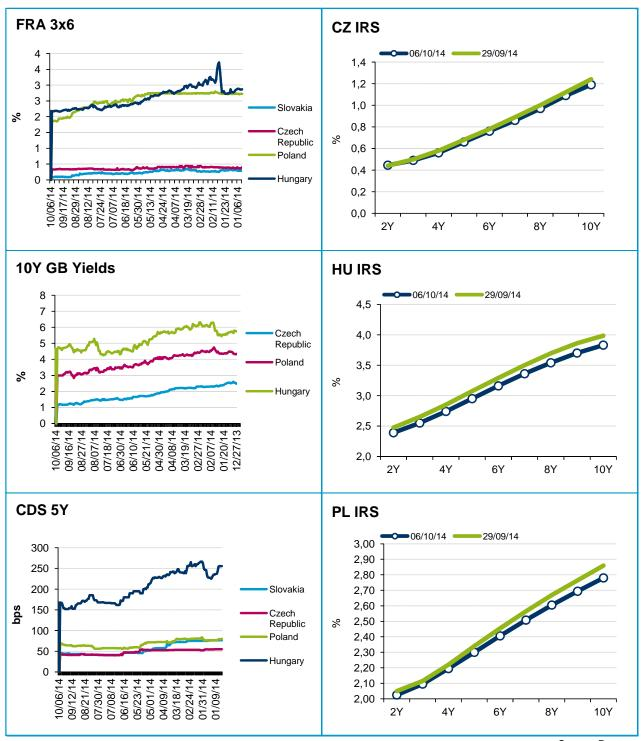
Calendar

Country	Date	Time	Indicator		Period	Fore	cast	Conse	ensus	Previ	ious
Country	Date	mile	indicator		Fellou	m/m	y/y	m/m	y/y	m/m	y/y
CZ	10/06/2014	9:00	Retail sales	%	08/2014		3.8		3.2		6.2
HU	10/07/2014	9:00	Industrial output	%	08/2014 *P				12.5	1.6	12.3
CZ	10/07/2014	9:00	Trade balance (national)	CZK B	08/2014	7.5		5.6		11.5	
CZ	10/07/2014	9:00	Industrial output	%	08/2014		4.7		0.7		8.6
CZ	10/07/2014	9:00	Construction output	%	08/2014						-3.7
HU	10/07/2014	16:00	Budget balance	HUF B	09/2014					-858.8	
CZ	10/08/2014	9:00	Unemployment rate 15-64	%	09/2014	7.4		7.3		7.4	
CZ	10/08/2014	12:00	CZ bond auction 2014-25, 2.40%	CZK B	10/2014						
CZ	10/08/2014	12:00	CZ bond auction 2014-2020, floating rate	CZK B	10/2014						
PL	10/08/2014	14:00	NBP meeting	%	10/2014	2.25		2.25		2.5	
CZ	10/09/2014	9:00	CPI	%	09/2014	-0.1	0.9	-0.1	0.9	-0.1	0.6
HU	10/09/2014	9:00	Trade balance	EUR M	08/2014 *P			530		481.8	
HU	10/10/2014	9:00	CPI	%	09/2014				-0.3	-0.2	0.2



Monday, 06 October 2014

Fixed-income in Charts



Source: Reuters



The Czech Republic	Hungary	Poland
The economy is in a period of upswing.	Based on the first quarter figure and the	According to the GUS estimates, the
The key economic fundamentals remain	recent trends in the economy, Hungary's	Polish economy grew by 3.3% in
very strong, with many of them even	GDP may grow above 2.5% Y/Y in 2014	2014Q2. The data unveiled a strong
improving over the course of time.	and it cannot be excluded that the growth	contribution of domestic demand
The new government, formed after the	might be close to 3% Y/Y level. The low	but also a high contribution of in
autumn 2013 election, is just gradually	base supports this economic growth level	inventories which somehow blurred
starting to carry out its programme. It	in short term, but without a substantial	overall good message. On the other
should include not only savings but also	rise of investments in the private sector	hand, ongoing crisis in eastern
greater tax relief for parents with	this year, economy may slow down to	Ukraine poses clear risks for the
children, a new VAT rate, and likely also	around 2% Y/Y level in 2015.	economic growth, especially in
the termination of the new funded	On the other hand, in spite of growing	comparison with our expectations in
pension system (called the 2nd pillar),	domestic demand, inflation appears well	the beginning of the year. Still, we
set up in the last two years.	anchored and inflationary expectations	expect the economy to expand by
	stick close to 3 %. Moreover, as this year's	more than 3% in 2014.
	harvest may be good, food processing	
	industry hardly escalates price pressures	
	in the economy.	
The CNB has exhausted the possibility of	The NBH has finished its easing cycle in	Inflation pressures in Poland remain
easing its monetary policy through	Hungary by cutting the base rate to the	subdued and year-on-year prices
interest rates, and therefore it has	2.1%.	growth is seen well below the lower
decided to weaken the koruna and keep	The NBH emphasized that the inflation	tolerance band of the inflation
it close to CZK 27 per EUR. Statements	may return to the inflation target $(3\% \text{ Y/Y})$	target. At the same time, anti-
from the CNB representatives indicate	level with the tolerance channel of +/-	inflationary risks stemming from
that the CNB would like to maintain that	1%pt) at end-2015, but if the Monetary	Ukraine crisis and ECB recent policy
level for a prolonged period, until strong	Council sees that the inflationary outlook	easing are mounting. We therefore
inflation pressures become evident in	is changing, they will adjust the monetary	expect NBP to cut interest rates by
the economy.	policy.	25 bps in both October and
		November and risks are skewed
We believe that the exchange rate	Our base case is that first hike may come	
targeting will be abandoned much later	in summer 2015, but the cycle might be	towards even more pronounced
(not before the second half of 2015),	gradual a slow, so we expect that base	policy easing in months to come.
and that the move will certainly not be	rate might remain below 3% at end-2015.	
accompanied by a rise in interest rates,		
as suggested by the official forecast.	· · · · · · · · · · · · · · · · · · ·	
The CNB has started FX interventions	In a longer term perspective, HUF is still in	
and we expect the koruna to stay within	a weakening channel implying a 2-3%	renewed monetary policy easing
the regime at least till the mid 2015.	depreciation of the currency against EUR	should cap room for prospective
Hence the currency should stay above	on a yearly basis. Taking into account the	strengthening of the zloty in months
27.00 EUR/CZK at least in 12-month	government's and NBH's statements, such	to come. For the rest of the year, we
horizon. When the FX targeting regime is	a gradual depreciation of the currency is	therefore expect a stagnation of the
set to be abandoned, the CNB will have	welcomed as it definitely not endangers	zloty against the euro and consider
to intervene on the market much more	the stability of the country. Additionally	risks as skewed slightly towards
aggressively to stop the spot koruna	the government still wants to solve the	possible depreciation, even though
from appreciation. As a side effect, the	problems of the foreign currency	Polish assets could draw support
forward koruna can appreciate	denominated loans in the households	from further easing of monetary
significantly before the regime is	sector in autumn, which may give the	policy conditions in the euro zone.
significantly before the regime is		
abandoned.	National Bank of Hungary an even bigger room of maneuvering room.	

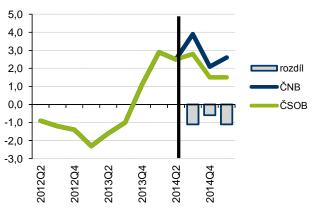
Growth & key issues

KBC



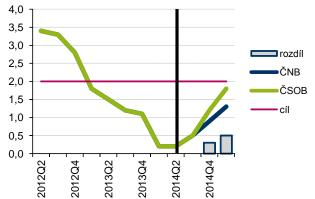


KBC

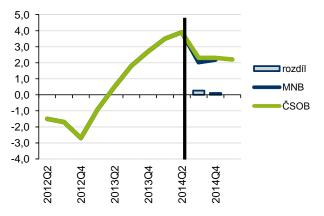


Central European Daily

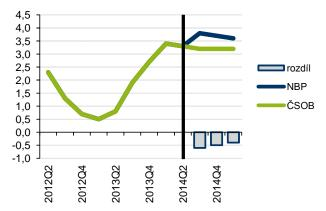
CZ: Inflation outlook (Y/Y, %)

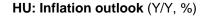


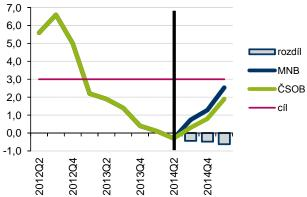
HU: GDP outlook (Y/Y, %)



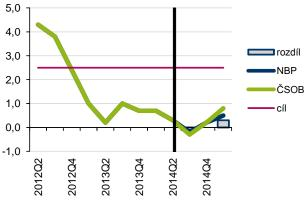








PL: Inflation outllok (Y/Y, %)



Source: CNB, NBP, MNB, CSOB



Summary of Our Forecasts

Official interest rates (end of the period)

		Current	2014Q1	2014Q2	2014Q3	2014Q4	2015Q1	Last o	change
Czech Rep.	2W repo rate	0.05	0.05	0.05	0.05	0.05	0.05	-20 bps	9/27/2012
Hungary	2W deposit r.	2.10	2.60	2.30	2.10	2.10	2.10	-10 bps	7/22/2014
Poland	2W inter. rate	2.50	2.50	2.50	2.50	2.00	2.00	-25 bps	7/3/2013

Short-term interest rates 3M *IBOR (end of the period)

		Current	2014Q1	2014Q2	2014Q3	2014Q4	2015Q1
Czech Rep.	PRIBOR	0.35	0.37	0.35	0.34	0.35	0.35
Hungary	BUBOR	2.09	2.67	2.34	2.09	2.15	2.15
Poland	WIBOR	2.24	2.71	2.68	2.28	2.20	2.20

Long-term interest rates 10Y IRS (end of the period)

		Current	2014Q1	2014Q2	2014Q3	2014Q4	2015Q1
Czech Rep.	CZ10Y	1.19	1.84	1.34	1.22	1.50	1.61
Hungary	HU10Y	3.83	4.95	3.77	3.92	3.50	3.65
Poland	PL10Y	2.78	4.03	3.39	2.87	2.60	2.60

Exchange rates (end of the period)

		Current	2014Q1	2014Q2	2014Q3	2014Q4	2015Q1
Czech Rep.	EUR/CZK	27.5	27.4	27.4	27.5	27.7	27.4
Hungary	EUR/HUF	309	307	310	311	310	310
Poland	EUR/PLN	4.19	4.17	4.16	4.18	4.17	4.17

GDP (y/y)

	2013Q3	2013Q4	2014Q1	2014Q2	2014Q3	2014Q4	2015Q1
Czech Rep.	-1	1.1	2.9	2.5	2.8	1.5	1.5
Hungary	1.8	2.7	3.5	3.9	2.3	2.3	2.2
Poland	1.9	2.7	3.4	3.3	3.2	3.2	3.2

Inflation (CPI y/y, end of the period)

	2013Q3	2013Q4	2014Q1	2014Q2	2014Q3	2014Q4	2015Q1
Czech Rep.	1	1.4	0.2	0.0	0.9	1.4	1.9
Hungary	1.4	0.4	0.1	-0.3	0.3	0.8	1.9
Poland	1	0.7	0.7	0.3	-0.3	0.2	0.8

Current Account

	2013	2014
Czech Rep.	-1.4	-1.4
Hungary	2.0	2.2
Poland	-1.2	-2.5

Public finance balance as % of GDP

	2013	2014
Czech Rep.	-1.5	-2.1
Hungary	-2.7	-3.0
Poland	-4.4	-3.5

Source: CSOB, Bloomberg



Monday, 06 October 2014

Contacts

Brussels Research (KBC)		Global Sales Force	
Piet Lammens	+32 2 417 59 41	Brussels	
Peter Wuyts	+32 2 417 32 35	Corporate Desk	+32 2 417 45 82
Joke Mertens	+32 2 417 30 59	Institutional Desk	+32 2 417 46 25
Mathias van der Jeugt	+32 2 417 51 94	France	+32 2 417 32 65
Dublin Research		London	+44 207 256 4848
Austin Hughes	+353 1 664 6889	Frankfurt	+49 69 756 19372
Shawn Britton	+353 1 664 6892	Singapore	+65 533 34 10
Prague Research (CSOB)			
Jan Cermak	+420 2 6135 3578	Prague	+420 2 6135 3535
Jan Bures	+420 2 6135 3574		
Petr Baca	+420 2 6135 3570		
Bratislava Research (CSOB)			
Marek Gabris	+421 2 5966 8809	Bratislava	+421 2 5966 8820
Budapest Research			
David Nemeth	+36 1 328 9989	Budapest	+36 1 328 99 85

ALL OUR REPORTS ARE AVAILABLE ON WWW.KBCCORPORATES.COM/RESEARCH

This non-exhaustive information is based on short-term forecasts for expected developments on the financial markets. KBC Bank cannot guarantee that these forecasts will materialize and cannot be held liable in any way for direct or consequential loss arising from any use of this document or its content. The document is not intended as personalized investment advice and does not constitute a recommendation to buy, sell or hold investments described herein. Although information has been obtained from and is based upon sources KBC believes to be reliable, KBC does not guarantee the accuracy of this information, which may be incomplete or condensed. All opinions and estimates constitute a KBC judgment as of the data of the report and are subject to change without notice.

