

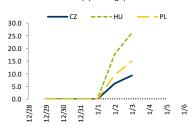
Wednesday, 03 January 2024

#### Forex markets (index)



	LAST	PREVIOUS	CHANGE (%)
EURCZK	24.68	24.65	0.10
EURHUF	380.8	381.8	-0.25
EURPLN	4.365	4.362	0.07

#### Gov. bonds 10 Y (bps change)



	LAST	PREVIOUS	CHANGE (bps)
CZGB 10Y	3.844	3.814	3.0
HUGB 10Y	6.13	6.05	1.4
PLGB 10Y	5.34	5.29	1.0

### Equity indices (index)



	LAST	PREVIOUS	CHANGE (%)
PX	1422.9	1422.3	0.04
BUX	60889	60745	0.24
WIG	76741	77451	-0.92

# Our regional insights:

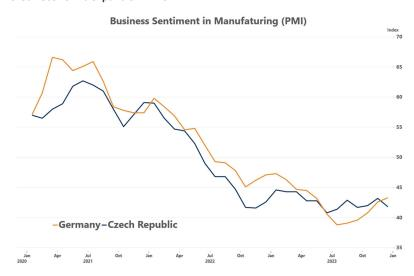
## Weak Czech PMIs signal a technical recession

Business confidence in the Czech manufacturing sector deteriorated again at the end of last year. The PMI index fell from 43.1 to 41.8 in December, remaining deep in the territory indicating a decline in industrial activity (<50) throughout 2023. The main reason for the continued downturn remains weak demand, leading to a decline in production and especially new orders.

Recall that the rate of decline in new orders in December was the fastest in three months and one of the steepest in more than three and a half years. Weak demand is reflected in lower orders not only domestically, but to an even greater extent in the Czech Republic's key export markets, especially Germany. Production fell at the fastest pace since the middle of last year, which we believe will be reflected in weaker hard data on industrial production in November and December. Lower business demand translated into a sharper decline in employment, with the pace of contraction one of the fastest in more than 36 months.

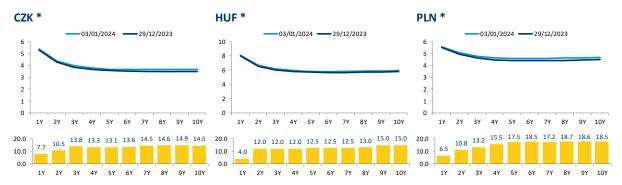
The deterioration in industrial sentiment has confirmed that **the Czech economy** was flirting with a (technical) recession in 2023Q4. After a quarter-on-quarter contraction of 0.5% in 2023Q3, another red zero is on the table, which would imply an annualised contraction of the economy of 0.5%.

Given lower inflation and a return to real wage growth, we expect a mild economic recovery driven by consumer demand in 2024. We estimate relatively modest growth of 1.4% next year, with consumption growth likely to be rather gradual and external demand remaining a big question mark. Moreover, the government's consolidation package, which came into force on January 1st, will keep a lid on Czech economic expansion in 2024.





# **Interest-rate Swap Curves**



<sup>\*</sup> upper plot in each panel shows interest swap curve (%), lower plot shows change in interest rates in basis points (against previous Friday). Source for all market data: Bloomberg

### Calendar

Country Date Time	Indicator		Period	Forecast		Actual		Consensus		Previous				
	Country Dut		Date Tille	mulcator		renou	m/m	y/y	m/m	y/y	m/m	y/y	m/m	y/y
	HU	01/04	8:30	Trade balance	EUR M	11/2023 *P							1003	
	CZ	01/04	14:00	Budget balance	CZK B	12/01/2023							-269.1	
	HU	01/05	8:30	PPI	%	11/01/2023							-0.6	-6.6
	HU	01/05	8:30	Unemployment rate	%	11/01/2023							4.1	
	CZ	01/05	9:00	GDP	%	3Q/2023 *F					-0.5	-0.7	-0.5	-0.7
	PL	01/05	10:00	CPI	%	12/2023 *P					0.3	6.4	0.7	6.6

### Contacts

Brussels Research (KBC)		Global Sales Force	
Mathias van der Jeugt	+32 2 417 51 94	Brussels	
Peter Wuyts	+32 2 417 32 35	Corporate Desk	+32 2 417 45 82
Mathias Janssens	+32 2 417 51 95	Institutional Desk	+32 2 417 46 25
		France	+32 2 417 32 65
		London	+44 207 256 4848
		Singapore	+65 533 34 10
Prague Research (CSOB)		Prague	+420 2 6135 3535
Jan Čermák	+420 2 6135 3578	Prague (Equities)	+420 2 2142 4216
Jan Bureš	+420 2 6135 3574		
Bratislava Research (CSOB)			
Marek Gabris	+421 2 5966 8809	Bratislava	+421 2 5966 8820
<b>Budapest Research</b>			
David Nemeth	+36 1 328 9989	Budapest	+36 1 328 99 85

### DISCOVER MORE ECONOMIC INSIGHTS AT WWW.KBCECONOMICS.COM

This non-exhaustive information is based on short-term forecasts for expected developments on the financial markets. KBC Bank cannot guarantee that these forecasts will materialize and cannot be held liable in any way for direct or consequential loss arising from any use of this document or its content. The document is not intended as personalized investment advice and does not constitute a recommendation to buy, sell or hold investments described herein. Although information has been obtained from and is based upon sources KBC believes to be reliable, KBC does not guarantee the accuracy of this information, which may be incomplete or condensed. All opinions and estimates constitute a KBC judgment as of the data of the report and are subject to change without notice.

