

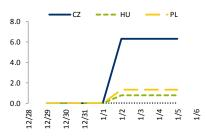
Friday, 05 January 2018

Forex markets (index)



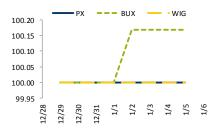
	LAST	PREVIOUS	CHANGE (%)
EURCZK	25.49	25.49	0.00
EURHUF	309.2	309.2	0.00
EURPLN	4.162	4.162	0.00

Gov. bonds 10 Y (bps change)



	LAST	PREVIOUS	CHANGE (bps)
CZGB 10Y	1.713	1.713	0.0
HUGB 10Y	2.04	2.04	0.0
PLGB 10Y	3.30	3.30	0.0

Equity indices (index)



	LAST	PREVIOUS	CHANGE (%)
PX	1078.2	1078.2	0.00
BUX	39444	39444	0.00
WIG	63746	63746	0.00

Regional insights

Forint and Hungary's labor market in a bullish mode

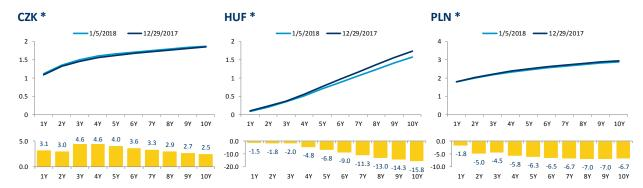
The Hungarian forint started the year with an aggressive strengthening against the euro, but it was driven by more a regional and global market sentiment than by any specific Hungarian one. In this respect that we think that the NBH's loose monetary policy (they increased further the HUF liquidity on the market and will start the swap tenders in two weeks' time) may stop the forint strengthening, while from the technical point of view there is strong resistance level at around EUR/HUF 307 and 305 levels.

Further unorthodox monetary easing might delivered by the NBH despite strong figures coming from the Hungarian labor market. The unemployment rate fell on new all-time low level of 3.8% in the period of September-November, while the employment rate increased to 59.8%. Positive news is that the rise of employment came fully from the domestic primary market, while less people were working in the public work program and abroad. The negative news is that the number of people in the working age decreased further, so although less people were active in the September-November period than a months before, the activity rate didn't moderate further.

We still think that the number of employees in the public work program is too high, and the normal level should be roughly 130 thousand less. If we adjust the labor market figures with this number, the unemployment rate would be higher by 2.8%pt (6.6% vs 3.8%) and the employment rate lower by 1.8%pt (58% vs. 59.8%) or the activity rate would be less by this 1.8%pt (60.4% vs. 62.2%), but in that case the unemployment and employment rate would be the same as it is now. The economic outlook is still very favourable for Hungary in the next 12 months, so we expect that the labour market may remain very tight. Although we see chance for further move of labor force from public work program and from abroad workers into the domestic primary market, we think that it is a slow process as in the former case education also required for the restructuring. It means that the wage growth dynamic may remain elevated around 10% Y/Y in 2018 as well and the unemployment rate may moderate by around 0.2-0.3%pt further till the end of 2018.



Interest-rate Swap Curves



* upper plot in each panel shows interest swap curve (%), lower plot shows change in interest rates in basis points (against previous Friday).

Calendar

Country	Time	Indicator		Period	Pariod		Forecast		Actual		Consensus		Previous	
Country	Time	mulcator			m/m	y/y	m/m	y/y	m/m	y/y	m/m	y/y		
HU	9:00	PPI	%	11/01/2017			1	4.5			1	4.5		

Contacts

Brussels Research (KBC)		Global Sales Force	
Mathias van der Jeugt	+32 2 417 51 94	Brussels	
Peter Wuyts	+32 2 417 32 35	Corporate Desk	+32 2 417 45 82
		Institutional Desk	+32 2 417 46 25
Dublin Research		France	+32 2 417 32 65
Austin Hughes	+353 1 664 6889	London	+44 207 256 4848
Shawn Britton	+353 1 664 6892	Singapore	+65 533 34 10
Prague Research (CSOB)			
Jan Cermak	+420 2 6135 3578	Prague	+420 2 6135 3535
Petr Dufek	+420 2 6135 3560	Prague (Equities)	+420 2 2142 4216
Bratislava Research (CSOB)			
Marek Gabris	+421 2 5966 8809	Bratislava	+421 2 5966 8820
Budapest Research			
David Nemeth	+36 1 328 9989	Budapest	+36 1 328 99 85

ALL OUR REPORTS ARE AVAILABLE VIA OUR KBC RESEARCH APP (iPhone, iPad, Android)

This non-exhaustive information is based on short-term forecasts for expected developments on the financial markets. KBC Bank cannot guarantee that these forecasts will materialize and cannot be held liable in any way for direct or consequential loss arising from any use of this document or its content. The document is not intended as personalized investment advice and does not constitute a recommendation to buy, sell or hold investments described herein. Although information has been obtained from and is based upon sources KBC believes to be reliable, KBC does not guarantee the accuracy of this information, which may be incomplete or condensed. All opinions and estimates constitute a KBC judgment as of the data of the report and are subject to change without notice.

